

World Around Us

India Opportunity





Elections



China & Geopolitics



Demographics



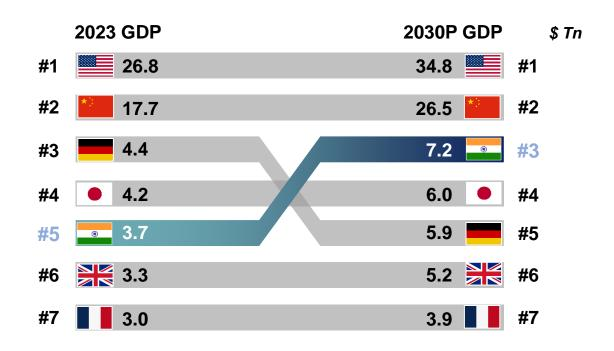
War

India Opportunity: Rare moment in the History of a Nation

India

will add as much as

EU to the Global GDP by 2030



Viksit Bharat Vision - 2047

GDP US \$ 30 Tn

US \$ 17.5k per capita income

Manufacturing: 25% GDP ... 16x increase

Make in India for the World: US\$ 8.7 Tn exports ... ~11x increase

Inclusive Growth : Women participation in labor force ... 20% → 45%

Our DNA



anti-social trends,

nor caste should stand in the way

unlik

him

una

char

capa

such

said

the 2 scie sity,

What, you will have asked yourself, do MAHINDRA & MOHAMMED propose to do, whom do they represent, and what has all this business moralising got to do with me?

FOURTHLY, confidence in the ultimate success of their ventures and in the capacity

FIFTHLY, acceptance of the fact that ability is the sole test of merit and advancement and that neither colour, creed nor caste should stand in the waw of

co-operative working lies the dignity of human toil.

and aptitude of the people to give effect to them.

harmonious working.

Well, MAHINDRA & MOHAMMED are concerned with what might be termed basic engineering-providing the tools with which to finish the job of India's industrial and agricultural rehabilitation

That rehabilitation, of course, has a great deal to do with you—for it holds out the mise of a better land for you to live in and a healthier and happier life for you to enjoy.

As to the moralising, it is intended to place on record that MAHINDRA & HAMMED, though a business firm, are imbued with a national purpose and a new


Whom do they represent? As the name implies, this is a joint venture of Hindus and Muslims. The Chairman is Mr. K. C. Mahindra, who has just returned after three years abroad as Head of the Government of India Supply Mission in America.

ability is the sole test of merit

Our Rise Philosophy



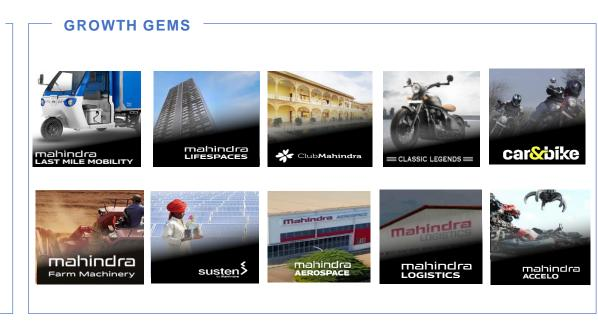
Our Businesses



Our Businesses







Market Leadership

In India

AUTO & FARM

#1 SUVs*

#1 LCVs

#1 Tractors(Globally by Volume)

FINANCE & TECH M

#1 NBFC

Rural & Semi-urban

Top 5 IT Services

GROWTH GEMS

#1 Electric 3W

#1 Vacation Ownership

#1 Auto Recycling

#1 Used Car Services

#1 3PL Provider

Top 3 Farm Machinery

Net Zero Residential Project
(Industry First)

Who we are



Who we are



Educating Girls

Since 1997

Supported

231,692

Girls in FY24

Academic support after school hours

School supplies

Annual supply of feminine hygiene material

Professionally designed sports program



~5K Women Teachers

~7K Academic Support Centers

~4K Government Schools

Empowering Women

Since 2007

Job Skilling for 228,540 Women in FY24



Planet Positive

Journey Commenced in 2008

Greening Ourselves

Decarbonizing Our Industries

Rejuvenating Nature







Planet Positive

Journey Commenced in 2008

Greening Ourselves

26% RE Share

100+% Increase in Efficiency

100+% Water Positivity Index

59 Locations 'Zero Waste to Landfill'

Decarbonizing Our Industries

Transitioning to Green Portfolio:

- EVs
- Net Zero Homes
- RE Portfolio
- Net Zero Resorts

Vehicle Recycling

Rejuvenating Nature

Enabling Sustainable Agriculture

Hariyali: 2+ Mn Trees Planted in F24

Biodiversity Conservation

Highest Standards of Governance



Recognized in Leadership Category for the Third Straight Year



Golden Peacock Global Award For Excellence in Corporate Governance

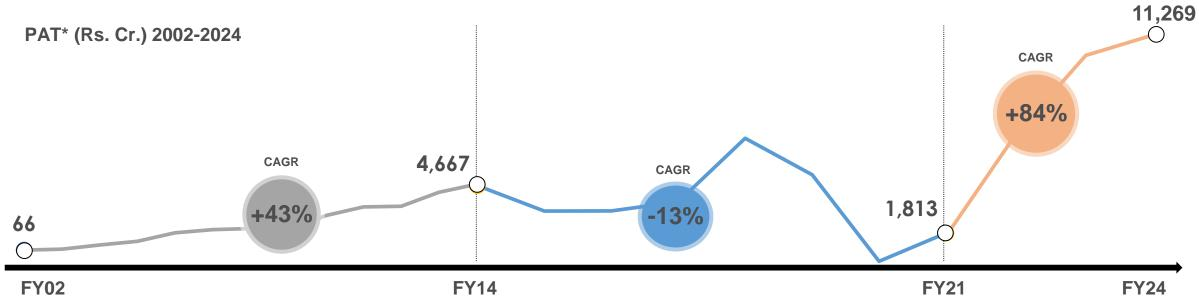


National Award for Excellence in Corporate Governance

Who we are

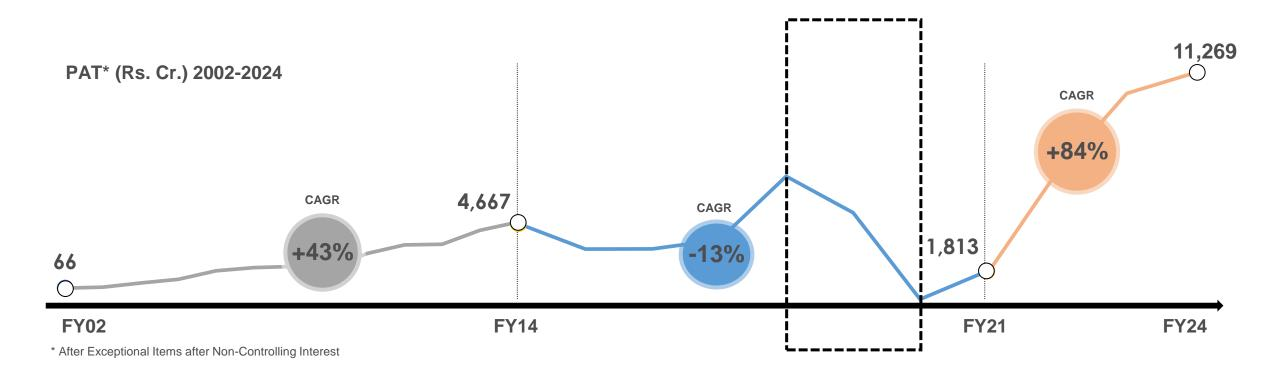


History of Value Creation: PAT

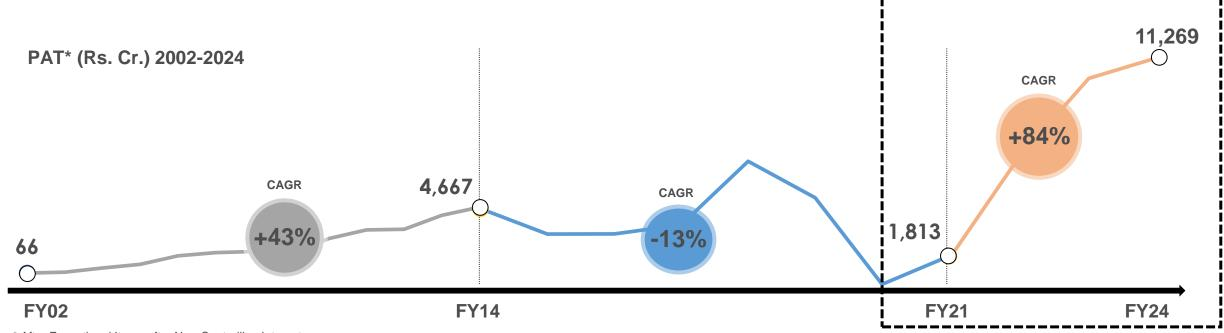


^{*} After Exceptional Items after Non-Controlling Interest

History of Value Creation: PAT

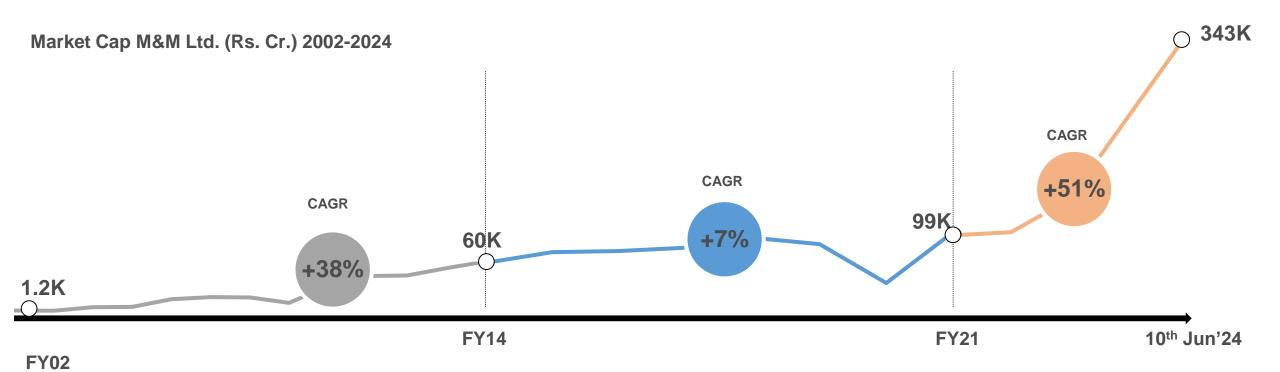


History of Value Creation: PAT



^{*} After Exceptional Items after Non-Controlling Interest

History of Value Creation: Market Cap



M&M is the best performing stock in the NIFTY 50 from 2002-2024: TSR of 29%

Drivers of Value Creation

Trust
Agility at Scale
Disciplined Execution
Group Synergies

Transformation Journey

FY21

Capital Allocation

FY22 - FY24

Pivot to Growth

FY25 - FY30

Deliver Scale

Capitalize on Market Leadership

Unlock full potentia

5X growth challenge

Disciplined capital allocation

Evaluated Our Portfolio

Category A	Category B	Category C	
Clear path to 18% ROE	Quantifiable strategic impact	Unclear path to profitability	

Took Tough Calls

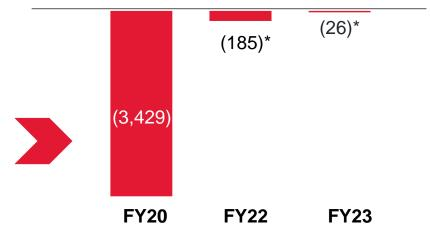
Cat A&B: Turnaround



Cat C: Exit



PAT[^] (INR. Cr.): Loss making entities



Transformation Journey

FY21

Capital Allocation

FY22 - FY24

Pivot to Growth

FY25 - FY30

Deliver Scale

Capitalize on Market Leadership

Unlock full potentia

5X growth challenge

Disciplined capital allocation

Strategic Imperatives


Capitalize on Market Leadership

Unlock Full Potential

5x Challenge

AUTO & FARM SPORT UTILITY VEHICLES malhindra LCVs, Trucks & Buses malhindra Farm International





Auto: Mindset Shift

Value Products



Category Creating SUVs

- Best in class
- Cutting-edge Technology
- Performance, Safety, Premiumization

Auto: Blockbuster SUV Launches

Capitalize on Market Leadership





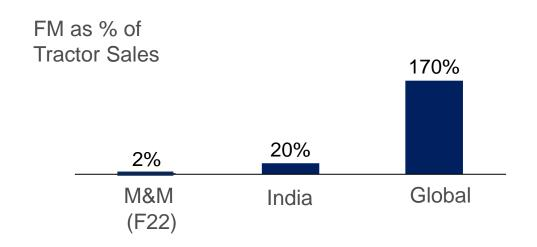


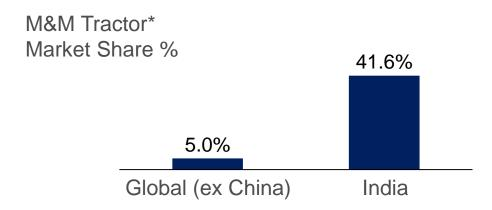


Farm: Ready to Capitalize on Growth Opportunities

Farm Machinery

International (Tractors)





Mahindra Finance: Turnaround

Strong Financial Services
Platform
for Emerging India

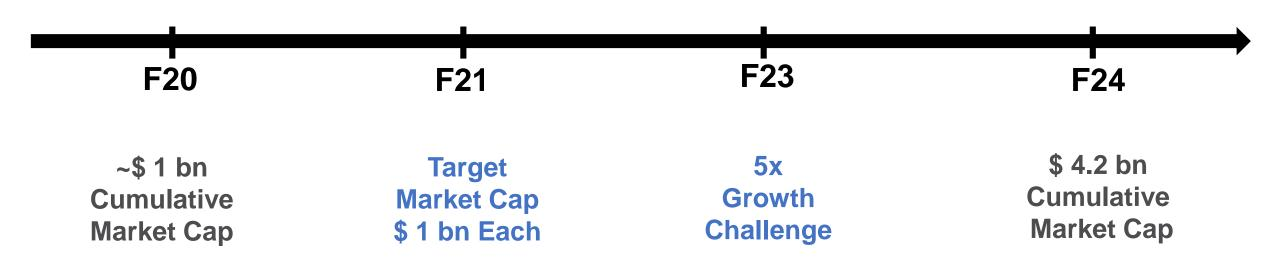


Stable GNPAs
Diversification
Tech and Data Leader

Tech Mahindra: Turnaround

- Drive 500 bps Margin Expansion
- Growth > Peer Average
- Augment Deep-Tech
- Drive Synergy from Portfolio Companies

Growth Gems: Value Creation



Growth Gems: 5x... In 5-7 Years

	Strategic Focus	Valuation (\$ Mn, FY24)		Strategic Focus	Valuation (\$ Mn, FY24)
mahindra LAST MILE MOBILITY	New launches; 5x capa	city 7 92	mahindra ACCELO	Decarbonizing of Mobility	and Energy 183
mahindra LIFESPACES	Block bluster launches	1,103	mahindra Farm Machinery	Strenghthen product portfo	blio; Exports *
susten	Scale up to 7GWp (5x)	337	car&bike	Grow B2B services segme	ent 177
ClubMahindra	3x room inventory	1,000	= CLASSIC LEGENDS =	Distribution scale up and e	exports 96
mahindra Logistics	Integrated logistics play	335	mahindra AEROSPACE	Scale Aerospace and Land	d Systems 180

^{*} Farm Machinery is reported in the Farm Segment

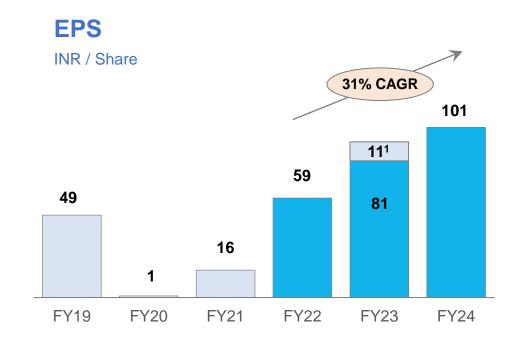
Net Cash Generated

Post Capex and Investments FY22-24

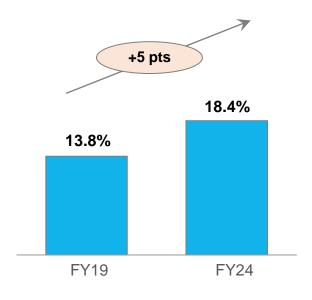
Auto Farm Services

Rs 4,411 Cr Rs 6,376 Cr Rs 6,916 Cr

We have Delivered on Financial Commitments



ROE



^{1.} Driven by gains from SEL and Susten, offset by Trucks and Buses impairment

Transformation Journey

FY21

Capital Allocation

FY22 - FY24

Pivot to Growth

FY25 - FY30

Deliver Scale

Capitalize on Market Leadership

Unlock full potential

5X growth challenge

Disciplined capital allocation

Strategic Imperatives

Capitalize on Market Leadership

Unlock Full Potential

5x Challenge

AUTO & FARM SPORT UTILITY VEHICLES malhindra LCVs, Trucks & Buses malhindra ractors malhindra Farm International





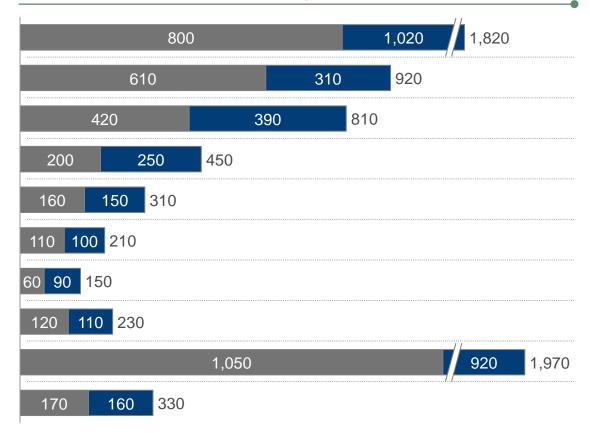
We Play in 70% of Indian GDP Growth

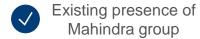


Sectors



Sector contribution to GDP growth (\$ Bn)





Growth Drivers

Capitalize on Market Leadership

Unlock Full Potential

5x Challenge

AUTO

ICE Momentum
Best in Class EV
Strength in CV
International

FARM

India Fortress
Farm Machinery
International

FINANCE

Asset Quality
Diversification
Digital Transformation

TECH M

Large Account Growth

Margin Expansion

New Age Offerings

GROWTH GEMS

Brand and Trust
Underlying Market Expansion
Focused Growth Strategy
M&A and Partnerships

One New Opportunity

Strong Right to Win

Meaningful Potential

Market-leading Returns

Ability to Execute

Viksit Bharat Accelerator

Make in India for the World

Who we are



Key Enablers : Talent

Leadership Pipeline

76%+ new Group Executive Board

16/21 joined in last 5 years

58 Future shapers and 100+ MALT Associates over last 3 years **Top Talent from leading companies**



Day 0 employer in top 6 MBA campuses

Diversity, Equity and Inclusion

14 Women in CXO roles87% Leaders hired at Corporate are women

Targeted actions to **enhance diversity**

Policy interventions: Maternity, Creche support

Building an inclusive culture

Key Enablers : Technology

Leader Attributes

Each CEO must be a Tech Leader

Significant customer impact

Leverage **TechM capabilities**



Digital Twin



Metaverse



Gen Al

Outcomes

15% Time Reduction

Maintenance of Shop Floor Machines

30 Minutes to 5 Minutes

Customer Email Response Time

80,000 Hours

Service Wait Time Reduction at Auto Dealers

mahindra. Al

Document & meeting analysis to improve productivity

Key Enablers : Our Culture



